

ZD906-230

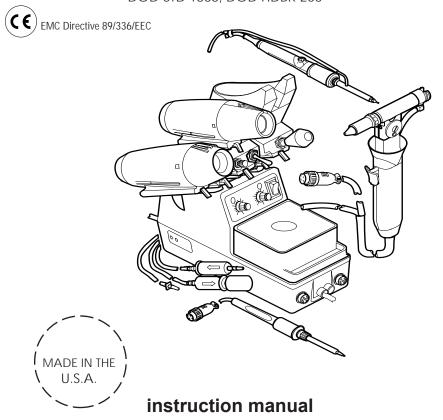
LONER® Soldering

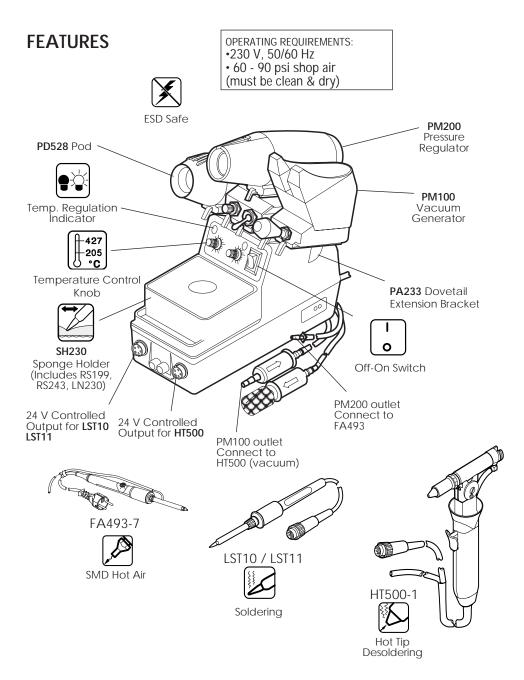
SOLDAPULLT® Hot Tip Desoldering

ATMOSCOPE® SMD Hot Air

MULTI-TASKING STATION

COMPLIES WITH DOD-STD-2000-1B MIL-STD-2000A and ESD SPEC. DOD-STD 1868, DOD HDBK-263



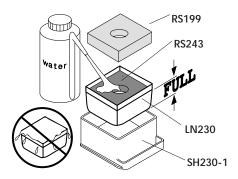


SPECIFICATIONS

- 70 W per Tool, LST10/LST11 is 50 W
- Approx. wt.: 6 lbs., 5 ozs. (2.9 kg)
- Temperature range: 400°F 800°F (205°C 425°C)
- Temperature regulation: ±6°F (±3°C)
- Voltage leakage from tip to ground less than 2 MV
- Tip to ground resistance less than 2 ohm
- Complies with MIL-S-45743E, DOD-STD-2000-1B, MIL-STD-2000, WS6536E and ESD SPEC, DOD-STD-1686, DOD-HDBK-263.

MAINTENANCE

- Replace RS199 Cleaning Sponge
- 1. Fill water only up to the top of the **RS243** Leveling Pad.
- 2. Depress RS199 to moisten it completely.

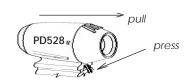


CAUTION:

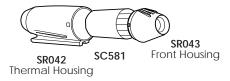
Over- lling can cause thermal shock to the tip or heating element during tip cleaning.

• Replace SC581 Solder Collector

- Hold the Housing rm and turn Cap counter-clockwise and pull it away from the Housing.
- Remove used SC581 and replace with a new one.
- 3. Reassemble Pod with TOP of the Cap in

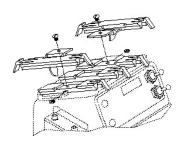


To replace Pod, press Release Tab and slide out Pod.



PA233 Dovetail ExtensionBracket

- Insert Nut into slot of Dovetail on both sides.
 Use this Nut.
- (actual size)
- 2. Screw PA233 on top on Dovetail after inserting Nut into slot.



ZD906-230 instruction manual



THE NAMES LONER, SOLDAPULLT, SOLDAVAC, ATMOSCOPE AUTO-VAC, IDLE-REST, OCTAVAC AND KLATCH ARE REGISTERED TRADEMARKS OF EDSYN, INC.

MOST PRODUCTS ARE COVERED BY U.S. AND FOREIGN PATENTS AND PENDING APPLICATIONS.

DESIGN, COLOR AND MATERIALS SUBJECT TO CHANGE WITHOUT NOTICE.

TIP STYLE ON SOLDERING, DESOLDERING AND HOT AIR TOOLS MAY VARY.



PRINTED IN U.S.A.



15958 ARMINTA ST. VAN NUYS, CA 91406-1896 PHONE: (818) 989-2324 FAX (sales): 818-997-0895 Email: info@edsyn.com Internet: www.edsyn.com